
# **BLD** Reader

# Mrs. Green Thumb

A Gardening Magazine for Kids

by Maggie Potts



Genre	Build Background	Access Content	Extend Language
Expository Nonfiction	<ul> <li>Gardening</li> <li>Growing Vegetables</li> <li>Problem Solving</li> </ul>	<ul><li>Diagram</li><li>Labels</li><li>Definitions</li></ul>	• Expressions with <i>green</i>

Scott Foresman Reading Street 3.2.4






Science





by Maggie Potts






Editorial Offices: Glenview, Illinois • Parsippany, New Jersey • New York, New York Sales Offices: Needham, Massachusetts • Duluth, Georgia • Glenview, Illinois Coppell, Texas • Sacramento, California • Mesa, Arizona







## **Planning Your Vegetable Garden**

It's a great idea to start your own vegetable garden. First you must decide what vegetables you want to plant. Start by making a list of the vegetables you like to eat. Then use that list to decide what vegetables you want to grow.

Tomatoes, carrots, peppers, and cucumbers are among the easiest vegetables to grow.

#### **()**)


#### Getting Started in the Garden

Plants need a sunny spot to grow well. You can plant vegetables in your yard, pots, or in large containers.

You will need seeds. Or you can plant seedlings. You will need plant food to feed the plants. Now you are ready to prepare the soil!

seedlings: baby plants

soil: dirt for planting



2

## Getting the Soil Ready


If you plant seeds or seedlings in the backyard soil, dig it with your shovel. The soil that you buy in bags is loose and ready to use.

Next, you can fertilize the soil with plant food. This helps your crops grow.

Your next step is to plant your vegetables.

shovel: a garden tool used for digging





**I(**))


#### **Planting Your Seeds or Seedlings**

If you use seeds, put them into the soil. Cover the seeds completely with soil.

If you use seedlings, plant the roots in the soil. The roots are at the bottom. Leave the small green stems and leaves above the soil. Push the soil down with your hands or a tool.

Water your seeds or seedlings, and wait for your plants to grow.

roots: parts of plants that grow under the soil
stems: main trunks of plants



# Taking Care of Your Garden

Plants need water and sunlight. They also need your help. You may need to pull up unwanted plants, or weeds, to make room for your new plants to grow healthy and strong.

Look at your plants carefully and often. Be sure there are no insects eating them. If you find insects, you can ask the people at a garden store how to protect your plants.

## I())

## Harvesting Is Fun!

In a few weeks, you will see your vegetables ready to be picked and eaten. This is harvesting time!

Enjoy picking your garden vegetables. Enjoy eating them!



carefully: with a lot of care



### 🕦 🛛 Ask Mrs. Green Thumb

Dear Mrs. Green Thumb,

I grow lettuce in my backyard. It looks dry, and the weather is getting hotter. I water the lettuce once a week. What should I do?

#### Johnny

Dear Johnny,

Your lettuce needs a lot more water! Water lettuce every day or two, especially in warm weather.

Mrs. Green Thumb

#### Talk About It

- 1. What vegetables would you like to grow in a vegetable garden?
- 2. Tell why you would choose these vegetables.

#### Write About It

3. On a separate sheet of paper, write a short letter to Mrs. Green Thumb. Ask her a question about gardening.

#### **Extend Language**

Persons who plant many vegetables or flowers can get green stains, or marks, on their hands. In English, saying that a person has a "green thumb" means that the person can grow plants very well. Why do you think some plant stems and leaves are called greens?

ISBN: 0-328-14165-8

Copyright © Pearson Education, Inc.

All Rights Reserved. Printed in the United States of America.

This publication is protected by Copyright, and permission should be obtained from the publisher prior to any prohibited reproduction, storage in a retrieval system, or transmission in any form by any means, electronic, mechanical, photocopying, recording, or likewise. For information regarding permission(s), write to: Permissions Department, Scott Foresman, 1900 East Lake Avenue, Glenview, Illinois 60025.

1 2 3 4 5 6 7 8 9 10 V0B4 14 13 12 11 10 09 08 07 06 05